
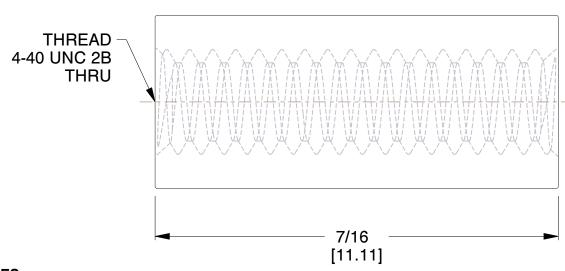
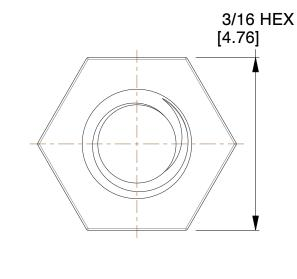
| REV | CHANGE | DATE | DRN | СНК |
|-----|--------|----------|-----|-----|
| | Drawn | 01/31/16 | SJ | Т |







NOTES:

- 1. Material: Aluminium 2. Finish: No Plate
- 3. ASME Y14.5M 2009
- 4. All Drawing Dimensions are in Inches [mm]5. Unless otherwise specified; Edge Breaks, Radii or Countersinks 0.005-0.015



95 Silvermine Rd., Seymour CT 06483 Tel: 203-888-2133, Fax: 203-888-9860

This Drawing is the Property of RAF. It contains confidential, proprietary information that is RAF property. Do not disclose to or duplicate for others except as authorized by RAF.

TOLERANCES ALL DIMENSIONS ARE INCHES (UNLESS OTHERWISE SPECIFIED) METALLIC

LENGTHS
LENGTHS
S INCHES ± 0.005
LENGTH >: 6 INCHES ± 0.005
DIAMETERS: ± 0.005
NON-METALLIC
NON-METALLIC

LENGTH: ±0.010 DIAMETERS: ± 0.010 INTERNAL THREADS: MINIMUM THREAD DEPTH

COMPONENT **STANDOFFS**

2056-440-AL

3/16 HEX FEMALE STANDOFFS

SCALE 7.00 SHEET 1 of 1